# Primary lithium battery

## LS 14250

3.6 V Primary lithium-thionyl chloride (Li-SOCl<sub>2</sub>) High energy density ½ AA-size bobbin cell

Typical weight

Li metal content

Available termination suffix

CN, CNR

CNA (AX)

2 PF, 3 PF, 3 PF RP, 4 PF





#### **Benefits**

- High voltage response, stable during most of the lifetime of the application
- Wide operating temperature range (-60°C/+85°C)
- Low self-discharge rate (less than 1 % per year of storage at +20°C)
- Easy integration into compact systems
- Superior resistance to atmospheric corrosion

### **Key features**

- Stainless steel container and end caps (low magnetic signature)
- Hermetic glass-to-metal sealing
- Non-flammable electrolyte
- Compliant with IEC 60086-4 safety standard and IEC 60079-11 intrinsic safety standard (class T4 assignment)
- Underwriters Laboratories (UL)
   Component Recognition
- Non-restricted for transport/ Non-assigned to Class 9 according to the UN Recommendations on the transport of dangerous goods
  - Model Regulations
- Manufactured in France, UK, China

### Main applications

- Utility metering
- · Automatic meter reading
- · Alarms and security devices
- Tollgate systems
- Memory back-up
- Computer real-time clocks
- Tracking systems
- Automotive electronics
- Professional electronics

Cell size references	½ <b>R6</b> – ½ <b>AA</b>
Electrical characteristics	
(typical values relative to cells stored for one year or less at +30°C max.)	
Nominal capacity (at 1 mA +20°C 2.0 V cut-off. The capacity restored by the cell varies according to current drain, temperature and cut-off)	1.20 Ah
Open circuit voltage (at +20°C)	3.67 V
Nominal voltage (at 0.1 mA + 20°C)	3.6 V
Nominal energy	4.32 Wh
(100 mA/0.1 second pulses, drained every 2 mn at +20°C from undischarged cells with 10 μA base current, yield voltage readings above 3.0 V. The readings may vary according to the pulse characteristics, the temperature, and the cell's previous history. Fitting the cell with a capacitor may be recommended in severe conditions. Consult Saft)  Maximum recommended continuous current.	35 mA
(Higher currents are possible, consult Saft)	55 HIV
Storage (recommended) (for more severe conditions, consult Saft)	+30°C (+86°F) max
Operating temperature range (Operation above ambient T may lead to reduced capacity and lower voltage readings at the beginning of pulses. Consult Saft)	-60°C/+85°C (-76°F/+185°F)
Physical characteristics	
Diameter (max)	14.55 mm (0.57 in)
Height (max)	25.15 mm (0.99 in)



8.9 g (0.3 oz)

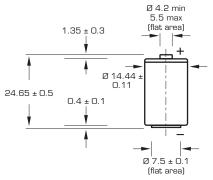
approx. O.3 g

radial tabs

radial pins

axial leads flying leads...etc.

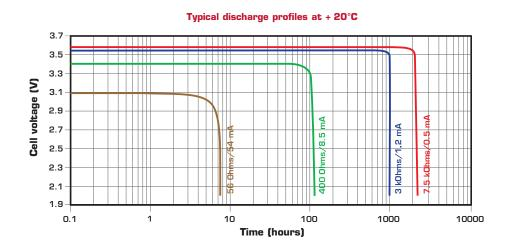
# LS 14250



Dimensions in mm.

#### 3.7 3.6 3.5 3.4 Cell voltage (V) 3.3 3.2 3.1 3.0 2.9 2.8 2.7 2.6 2.5 0.01 0.1 10 100 Current (mA)

Voltage plateau versus Current and Temperature (at mid-discharge)



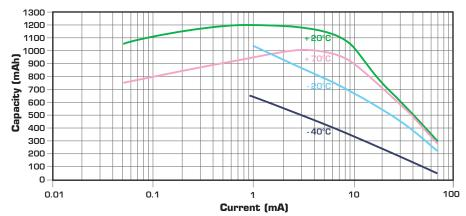
### **Storage**

 The storage area should be clean, cool (preferably not exceeding +30°C), dry and ventilated.

### Warning

- Fire, explosion and burn hazard.
- Do not recharge, short circuit, crush, disassemble, heat above 100°C (212°F), incinerate, or expose contents to water.
- Do not solder directly to the cell (use tabbed cell versions instead).

### Restored Capacity versus Current and Temperature (2.0 V cut-off)



Doc. Nº 31072-2-0909